

P/N: 64501-0501

Copyright

© 2016, FLIR Systems, Inc.

All rights reserved worldwide. Names and marks appearing herein are either registered trademarks or trademarks of FLIR Systems and/or its subsidiaries. All other trademarks, trade names or company names referenced herein are used for identification only and are the property of their respective owners.

Document identity

Publ. No.: 64501-0501

Release: Commit: 35207 Language: en-US Modified: 2016-04-27 Formatted: 2016-07-01

Website

http://www.flir.com

Customer support

http://support.flir.com

Disclaimer

Specifications subject to change without further notice. Camera models and accessories subject to regional market considerations. License procedures may apply. Products described herein may be subject to US Export Regulations. Please refer to exportquestions@flir.com with any questions.



General description

The FLIR Exx series cameras are compact and rugged infrared cameras that can be used in harsh environments while still providing you with the latest technology such as a modern touch screen and wireless connectivity. A FLIR Exx series camera is the perfect choice when you are looking for a robust but feature-rich camera at an affordable price.

Benefits:

- Robust and sophisticated: The FLIR Exx series cameras have a robust and light-weight design and
 can withstand a 2 m drop. Large buttons combined with a modern touch screen and extensive
 measuring capabilities, they are the right choice for demanding inspections in the field.
- Easy communication: The Wi-Fi connectivity of the FLIR Exx series cameras allows you to connect
 to smart phones and tablets, for the wireless transfer of images or the remote control of the
 camera. The Bluetooth-based METERLINK function transfers readings from external measurement
 instruments to the infrared image.
- Best value for money: The FLIR Exx series cameras combine good performance (up to 320 x 240 pixels), a user-friendly interface, and a rugged point-and-shoot design with an affordable price.

Imaging and optical data	
IR resolution	160 x 120 pixels
Thermal sensitivity/NETD	< 0.045°C @ +30°C (+86°F) / 45 mK
Field of view (FOV)	25° × 19°
Minimum focus distance	0.4 m (1.31 ft.)
Focal length	18 mm (0.7 in.)
Spatial resolution (IFOV)	2.72 mrad
F-number	1.3
Image frequency	60 Hz
Focus	Manual
Digital zoom	2×
Panning	Panning over zoomed-in images

1 (12) www.flir.com



P/N: 64501-0501

© 2016, FLIR Systems, Inc. #64501-0501; r. /35207; en-US

Detector data	T	
Detector type	Focal plane array (FPA), uncooled microbolometer	
Spectral range	7.5–13 μm	
Image presentation		
Display	Touch screen, 3.5 in. LCD, 320 × 240 pixels	
Image adjustment	Auto or manual	
Image presentation modes		
Image modes	IR image, visual image, MSX, picture in picture, thumbnail gallery	
Picture in Picture	IR area on visual image	
Measurement		
Object temperature range	-20°C to +120°C (-4°F to +248°F)	
Accuracy	±2°C (±3.6°F) or ±2% of reading, for ambient temperature 10°C to 35°C (+50°F to 95°F)	
Measurement analysis		
Spotmeter	3	
Area	3 boxes with max./min./average	
Automatic hot/cold detection	Auto hot or cold spotmeter markers within area	
Difference temperature	Delta temperature between measurement functions or reference temperature	
Emissivity correction	Variable from 0.01 to 1.0 or selected from materials list	
Measurement corrections	Reflected temperature, optics transmission and atmospheric transmission	
Alarm		
Humidity alarm	1 humidity alarm, including dew point alarm	
Insulation alarm	1 insulation alarm	
Set-up		
Color palettes	Arctic, Gray, Iron, Lava, Rainbow and Rainbow HC	
Set-up commands	Local adaptation of units, language, date and time formats	
Storage of images		
Image storage	Standard JPEG, including measurement data, on memory card	
Image storage mode	Simultaneous storage of images in IR, visual and MSX	
Image annotations		
Voice	60 seconds (via Bluetooth)	
Text	Text from predefined list or soft keyboard on touch screen	



P/N: 64501-0501

© 2016, FLIR Systems, Inc. #64501-0501; r. /35207; en-US

Image annotations		
METERLINK	Wireless connection (Bluetooth) to:	
	FLIR meters with METERLINK	
Report generation	FLIR Tools software specifically designed to provide an easy way to create inspection reports. It is available on the major platforms – Android, Windows, MacOS, and iOS.	
Video recording in camera		
Non-radiometric IR video recording	MPEG-4 to memory card	
Video streaming		
Radiometric IR video streaming	Full dynamic to PC using USB	
Non-radiometric IR video streaming	Uncompressed colorized video using USB	
Digital camera		
Built-in digital camera	3.1 Mpixels (2048 × 1536 pixels), and one LED light	
Digital camera, focus	Fixed focus	
Built-in digital lens data	FOV 53° × 41°	
Digital camera, aspect ratio	4:3	
Laser pointer		
Laser	Activated by dedicated button	
Laser alignment	Position is automatic displayed on the IR image	
Laser classification	Class 2	
Laser type	Semiconductor AlGaInP diode laser	
Laser power	1 mW	
Laser wavelength	635 nm (red)	
Data communication interfaces		
Wi-Fi	Peer to peer (ad hoc) or infrastructure (network)	
SD Card	One card slot for removable SD memory cards	
Audio	Microphone headset via Bluetooth for voice annotation of images	
USB		
USB	USB-A: Connect external USB device USB Mini-B: Data transfer to and from PC / uncompressed colorized video	
USB, standard	USB Mini-B: 2.0	
USB, connector type	USB-A connectorUSB Mini-B connector	
Composite video		
Video out	Composite	
Video, standard	CVBS (ITU-R-BT.470 PAL/SMPTE 170M NTSC)	
Video, connector type	4-pole 3.5 mm jack	



P/N: 64501-0501

© 2016, FLIR Systems, Inc. #64501-0501; r. /35207; en-US

Radio	
Wi-Fi	Standard: 802.11 b/g Frequency range: 2412–2462 MHz Max. output power: 15 dBm
Bluetooth	Frequency range: 2402-2480 MHz
Antenna	Internal
Power system	
Battery type	Rechargeable Li ion battery
Battery voltage	3.7 V
Battery capacity	4.4 Ah, at +20°C to +25°C (+68°F to +77°F)
Battery operating time	Approx. 4 hours at +25°C (+77°F) ambient temperature and typical use
Charging system	In camera (AC adapter or 12 V from a vehicle) or 2-bay charger
Charging time	4 h to 90% capacity, charging status indicated by LED's
Charging temperature	0°C to +45°C (+32°F to +113°F)
Power management	Automatic shutdown and sleep mode (user selectable)
AC operation	AC adapter, 90–260 VAC input, 12 V output to camera
Start-up time from sleep mode	Instant on
Environmental data	
Operating temperature range	-15°C to +50°C (+5°F to +122°F)
Operating temperature range Storage temperature range	-15°C to +50°C (+5°F to +122°F) -40°C to +70°C (-40°F to +158°F)
<u> </u>	
Storage temperature range	-40°C to +70°C (-40°F to +158°F) IEC 60068-2-30/24 h 95% relative humidity +25°
Storage temperature range Humidity (operating and storage)	-40°C to +70°C (-40°F to +158°F) IEC 60068-2-30/24 h 95% relative humidity +25° C to +40°C (+77°F to +104°F) / 2 cycles • ETSI EN 301 489-1 (radio) • ETSI EN 301 489-17 • EN 61000-6-2 (Immunity) • EN 61000-6-3 (Emission) • FCC 47 CFR Part 15 B (Emission)
Storage temperature range Humidity (operating and storage) EMC	-40°C to +70°C (-40°F to +158°F) IEC 60068-2-30/24 h 95% relative humidity +25°C to +40°C (+77°F to +104°F) / 2 cycles • ETSI EN 301 489-1 (radio) • ETSI EN 301 489-17 • EN 61000-6-2 (Immunity) • EN 61000-6-3 (Emission) • FCC 47 CFR Part 15 B (Emission) • ICES-003 • ETSI EN 300 328 • FCC Part 15.247
Storage temperature range Humidity (operating and storage) EMC Radio spectrum	-40°C to +70°C (-40°F to +158°F) IEC 60068-2-30/24 h 95% relative humidity +25° C to +40°C (+77°F to +104°F) / 2 cycles • ETSI EN 301 489-1 (radio) • ETSI EN 301 489-17 • EN 61000-6-2 (Immunity) • EN 61000-6-3 (Emission) • FCC 47 CFR Part 15 B (Emission) • ICES-003 • ETSI EN 300 328 • FCC Part 15.247 • RSS-210 EN 61 000-4-8, Test level 5 for continuous field
Storage temperature range Humidity (operating and storage) EMC Radio spectrum Magnetic fields	-40°C to +70°C (-40°F to +158°F) IEC 60068-2-30/24 h 95% relative humidity +25°C to +40°C (+77°F to +104°F) / 2 cycles • ETSI EN 301 489-1 (radio) • ETSI EN 301 489-17 • EN 61000-6-2 (Immunity) • EN 61000-6-3 (Emission) • FCC 47 CFR Part 15 B (Emission) • ICES-003 • ETSI EN 300 328 • FCC Part 15.247 • RSS-210 EN 61 000-4-8, Test level 5 for continuous field (severe industrial environment)
Storage temperature range Humidity (operating and storage) EMC Radio spectrum Magnetic fields Encapsulation	-40°C to +70°C (-40°F to +158°F) IEC 60068-2-30/24 h 95% relative humidity +25°C to +40°C (+77°F to +104°F) / 2 cycles • ETSI EN 301 489-1 (radio) • ETSI EN 301 489-17 • EN 61000-6-2 (Immunity) • EN 61000-6-3 (Emission) • FCC 47 CFR Part 15 B (Emission) • ICES-003 • ETSI EN 300 328 • FCC Part 15.247 • RSS-210 EN 61 000-4-8, Test level 5 for continuous field (severe industrial environment) IP 54 (IEC 60529)
Storage temperature range Humidity (operating and storage) EMC Radio spectrum Magnetic fields Encapsulation Shock	-40°C to +70°C (-40°F to +158°F) IEC 60068-2-30/24 h 95% relative humidity +25°C to +40°C (+77°F to +104°F) / 2 cycles • ETSI EN 301 489-1 (radio) • ETSI EN 301 489-17 • EN 61000-6-2 (Immunity) • EN 61000-6-3 (Emission) • FCC 47 CFR Part 15 B (Emission) • ICES-003 • ETSI EN 300 328 • FCC Part 15.247 • RSS-210 EN 61 000-4-8, Test level 5 for continuous field (severe industrial environment) IP 54 (IEC 60529) 25 g (IEC 60068-2-27)



P/N: 64501-0501

© 2016, FLIR Systems, Inc. #64501-0501; r. /35207; en-US

Physical data	
Camera weight, incl. battery	0.869 kg (1.91 lb.)
Camera size $(L \times W \times H)$	246 × 97 × 184 mm (9.7 × 3.8 × 7.2 in.)
Tripod mounting	UNC 1/4"-20 (adapter needed)
Material	 Polycarbonate + acrylonitrile butadiene styrene (PC-ABS) Thixomold magnesium Thermoplastic elastomer (TPE)
Color	Graphite gray and black

Shipping information	
Packaging, type	Cardboard box
List of contents	Hard transport case Infrared camera with lens Battery Handstrap Memory card Power supply, incl. multi-plugs Printed documentation USB cable Video cable
Packaging, weight	5.2 kg (11.5 lb.)
Packaging, size	500 × 190 × 370 mm (19.7 × 7.5 × 14.6 in.)
EAN-13	4743254001176
UPC-12	845188005207
Country of origin	Estonia

Supplies & accessories:

- 1196961; IR lens, f = 30 mm, 15° incl. case
- 1196960; IR lens, f = 10 mm, 45° incl. case
- T910814; Power supply, incl. multi plugs
- T911230ACC; Memory card SDHC 4 GB
- 1910423; USB cable Std A <-> Mini-B
- T198509; Cigarette lighter adapter kit, 12 VDC, 1.2 m/3.9 ft.
- 1910582ACC; Video cable
- T197771ACC; Bluetooth Headset
- T911093; Tool belt
- T198125; Battery charger, incl. power supply with multi plugs (Exx, Kxx)
- T199235; High-temperature lens
- T198113; IR lens, 76 mm (6°) with case and mounting support for Exx
- T198487; Li-Ion Battery pack 3.7V 17Wh
- T198484; Pouch for FLIR Exx series
- T198485; Sun shield
- T198341ACC; Transport case Exx
- T198486; Tripod Adapter
- T199363ACC; Battery Li-ion 3.6 V, 5.2 Ah, 19 Wh
- 19250-100; IR Window 2 in
- 19251-100; IR Window 3 in.
- 19252-100; IR Window 4 in.
- 19250-200; SS IR Window 2 in.
- 19251-200; SS IR Window 3 in.

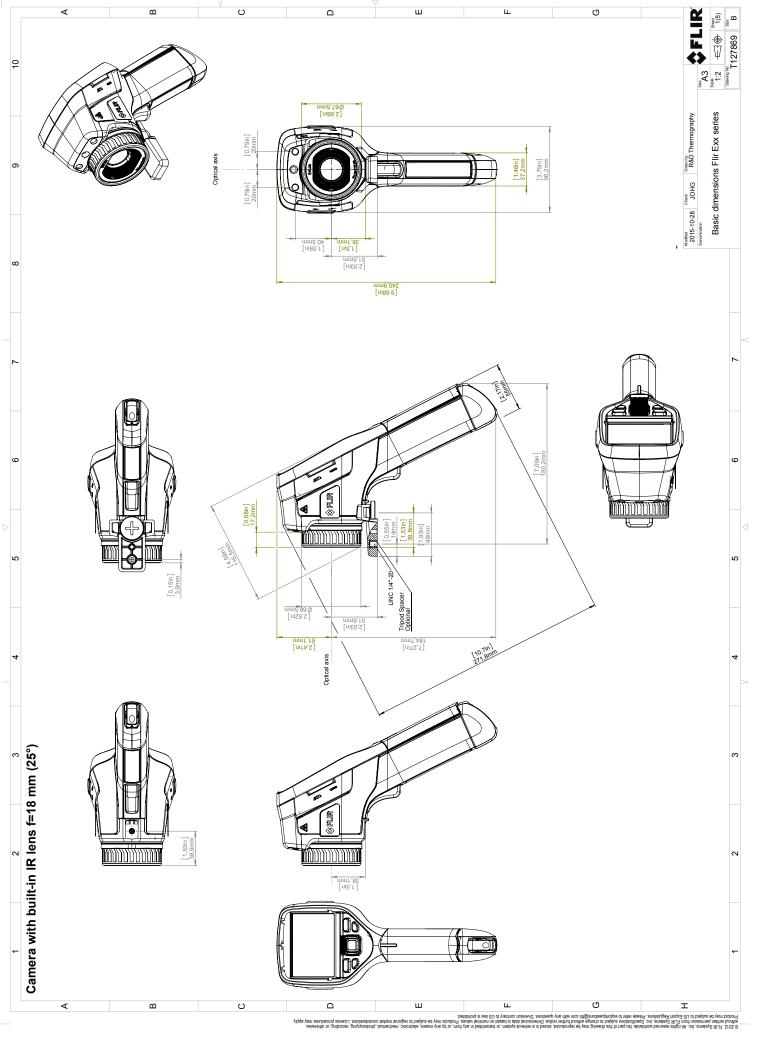


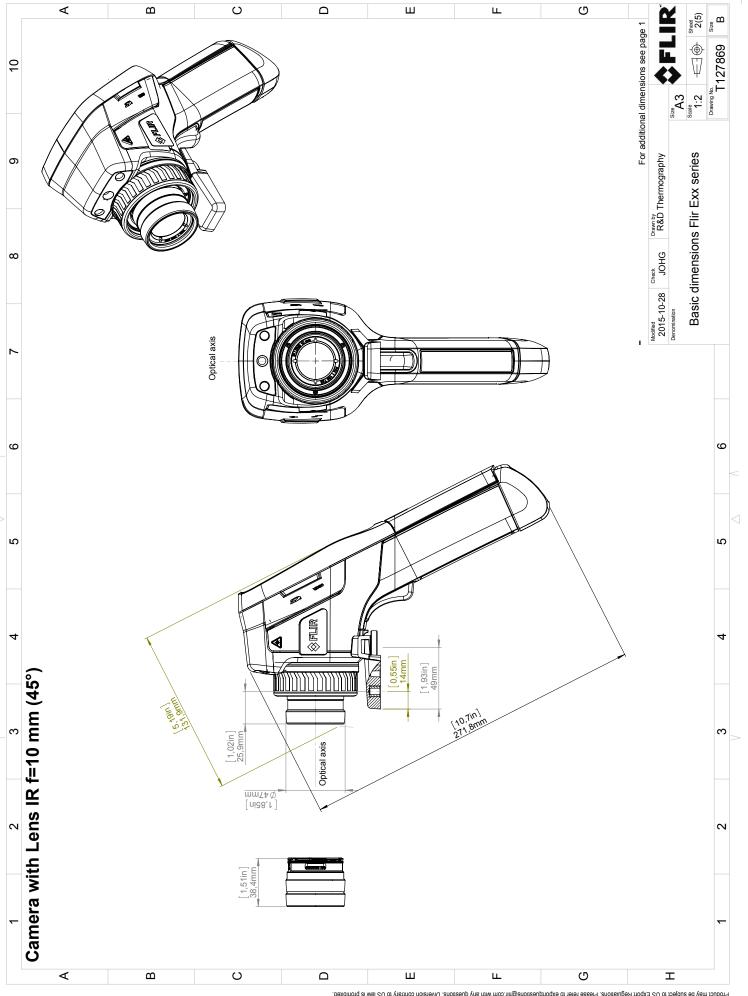
P/N: 64501-0501

© 2016, FLIR Systems, Inc. #64501-0501; r. /35207; en-US

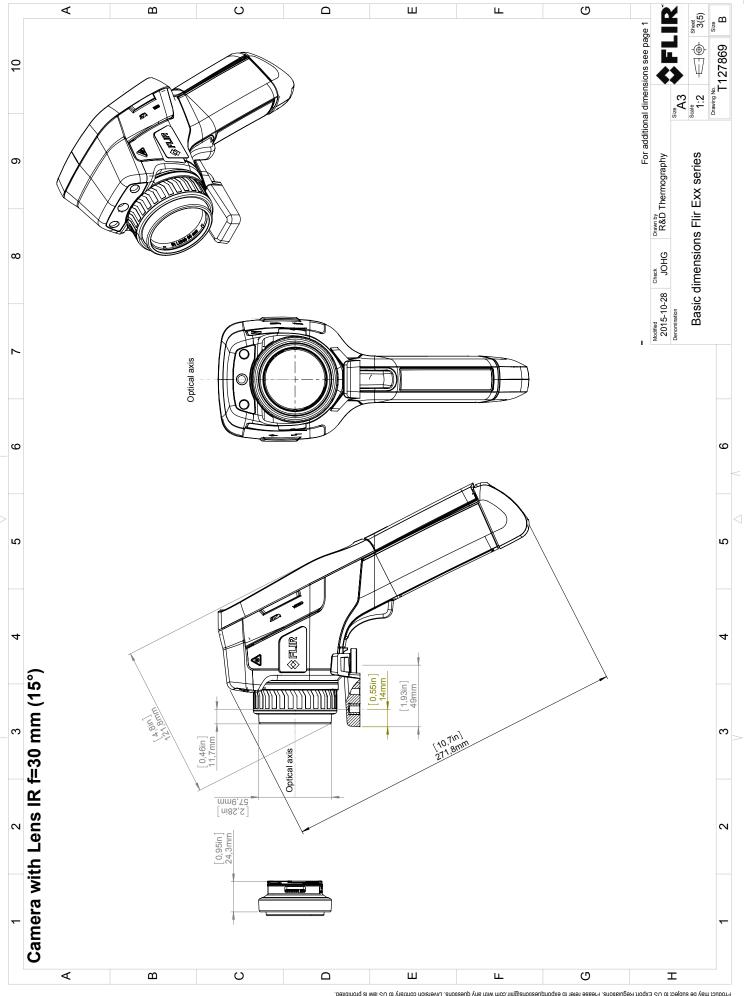
- 19252-200; SS IR Window 4 in.
- T198586; FLIR Reporter Professional (license only)
- T198584; FLIR Tools
- T198583; FLIR Tools+ (download card incl. license key)
- DSW-10000; FLIR IR Camera Player
- APP-10002; FLIR Tools Mobile (Android Application)
- APP-10004; FLIR Tools (MacOS Application)
- T198697; FLIR ResearchIR Max + HSDR 4 (hardware sec. dev.)
- T199014; FLIR ResearchIR Max + HSDR 4 (printed license key)
- T199044; FLIR ResearchIR Max + HSDR 4 Upgrade (printed license key)
- T198696; FLIR ResearchIR Max 4 (hardware sec. dev.)
- T199013; FLIR ResearchIR Max 4 (printed license key)
- T199043; FLIR ResearchIR Max 4 Upgrade (printed license key)
- T198731; FLIR ResearchIR Standard 4 (hardware sec. dev.)
- T199012; FLIR ResearchIR Standard 4 (printed license key)
- T199042; FLIR ResearchIR Standard 4 Upgrade (printed license key)
- . T199233; FLIR Atlas SDK for .NET
- T199234; FLIR Atlas SDK for MATLAB

6 (12) www.flir.com

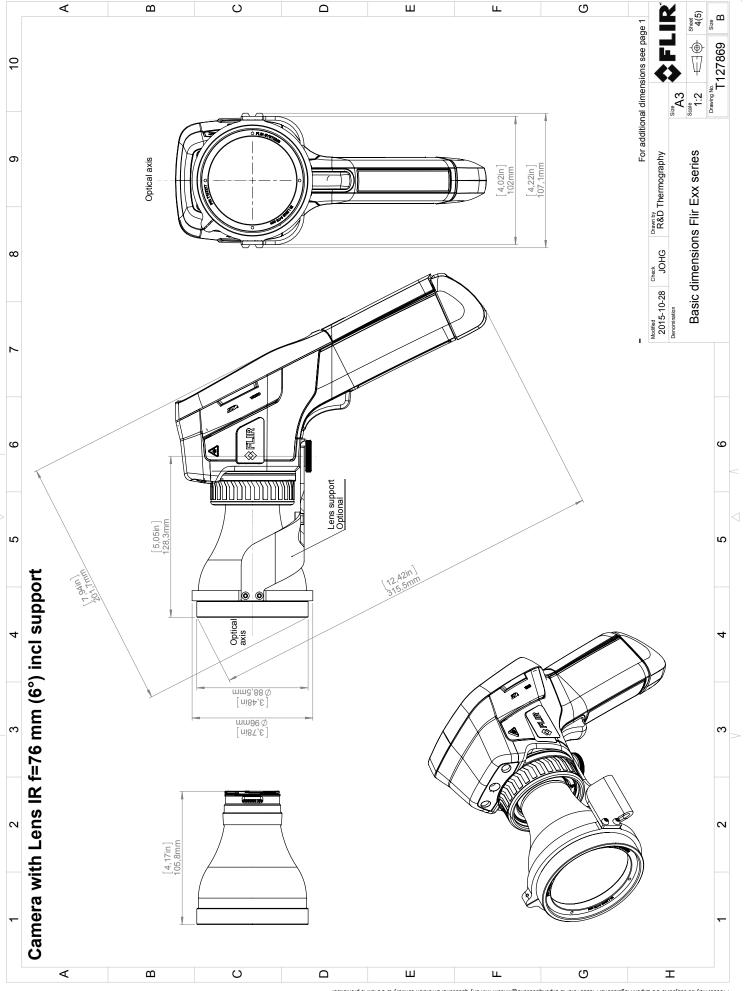




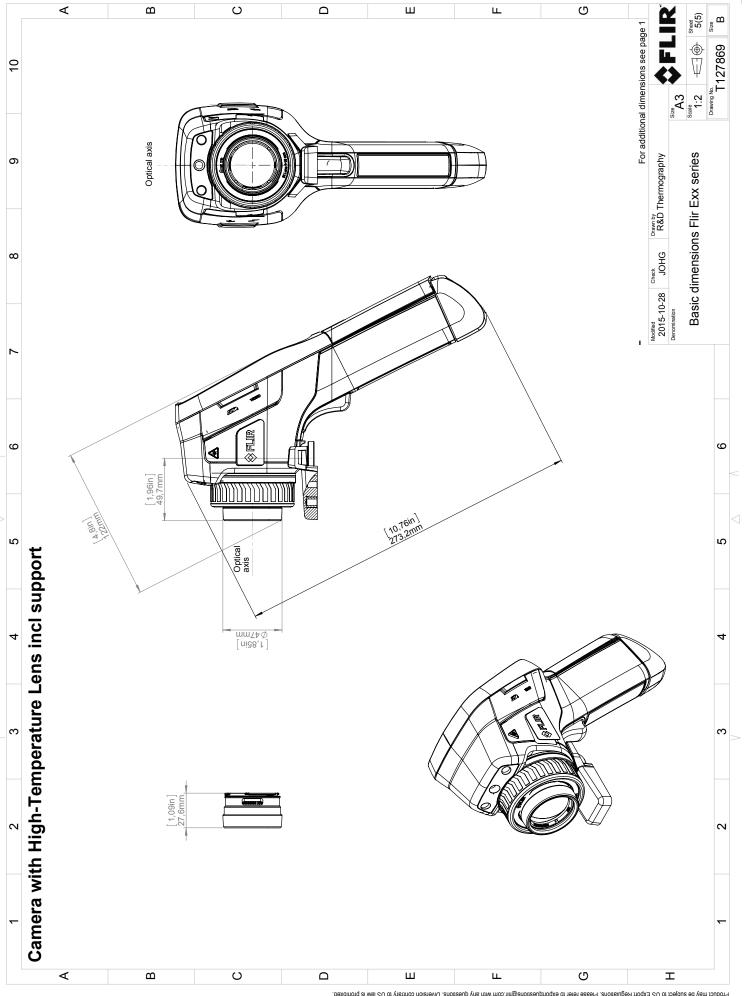
© 2012, FLIR Systems, Inc. All rights reserved worldwide. No part of this drawing may be reproduced, stored in a retrieval system, or transmitten in only any more any peer stored in a retrieval system, or transmitten permission from FLIR Systems, Inc. Specifications unlike to besed this drawing without written permission from FLIR Systems, Inc. Specifications unlike to propriate the systems for the systems of the systems o



© 2012, FLIR Systems, Inc. All rights reserved worldwide. No part of this drawing may be reproduced, stored in a retrieval system, or transmitten in only any more any peer stored in a retrieval system, or transmitten permission from FLIR Systems, Inc. Specifications unlike to besed this drawing without written permission from FLIR Systems, Inc. Specifications unlike to propriate the systems for the systems of the systems o



© 2012, FLIR Systems, Inc. All rights reserved worldwide. No part of this drawing may be reproduced, stored in a retrieval system, or transmitten in only any more any peer stored in a retrieval system, or transmitten permission from FLIR Systems, Inc. Specifications unlike to besed this drawing without written permission from FLIR Systems, Inc. Specifications unlike to propriate the systems for the systems of the systems o



© 2012, FLIR Systems, Inc. All rights reserved worldwide. No part of this drawing may be reproduced, stored in a retrieval system, or transmitted in any form, or by any means, electronic, mechanical, prodocopying, recording, or otherwise, without written permission from FLIR Systems, Inc. Specifications subject to change without further notice. Dimensional data is based on nominal values, Products may be subject to regional market considerations. License procedures may apply.

Product may be subject to Szport Regulations. Please refer to exportquestions@incom with any questions. Diversion contrary to US law is prohibited.



September 15, 2013 AQ320046

CE Declaration of Conformity

This is to certify that the System listed below have been designed and manufactured to meet the requirements, as applicable, of the following EU-Directives and corresponding harmonising standards. The systems consequently meet the requirements for the CEmark.

Directives:

Directive 2004/108/EC

Electromagnetic Compatibility

Directive 2006/95/EC

"Low voltage Directive" (Power Supply)

Directive 1999/5/EC

"R&TTE on radio equipment and

telecommunications terminal equipment"

Directive 2002/96/EC

Waste electrical and electronic equipment; WEEE

(As applicable)

Standards:

Emission:

EN 61000-6-3; Electro magnetic Compatibility

Generic standards - Emission

Immunity:

EN 61000-6-2;

Electro magnetic Compatibility

Generic standards - Immunity

Safety (Power Supply):

EN 60950; (or other)

Safety of information technology

equipment

Radio

EN 300328

EN 301489

System:

FLIR EXX series

FLIR Systems AB Quality Assurance

Björn Svensson

Director