

P/N: 72501-0103

Copyright

© 2016, FLIR Systems, Inc.

All rights reserved worldwide. Names and marks appearing herein are either registered trademarks or trademarks of FLIR Systems and/or its subsidiaries. All other trademarks, trade names or company names referenced herein are used for identification only and are the property of their respective owners.

Document identity

Publ. No.: 72501-0103 Release: Commit: 36730 Language: en-US Modified: 2016-06-29 Formatted: 2016-07-01

Website

http://www.flir.com

Customer support

http://support.flir.com

Disclaimer

Specifications subject to change without further notice. Camera models and accessories subject to regional market considerations. License procedures may apply. Products described herein may be subject to US Export Regulations. Please refer to exportquestions@flir.com with any questions.



General description

The FLIR T1020 is designed for the expert requiring the highest performance and the latest technology available. The camera combines excellent ergonomics and feature-rich flexibility with superior image quality at an infrared resolution of 1024×768 pixels.

Benefits:

- Flexible and feature rich: A wide variety of measuring and analysis functions make the FLIR T1020 flexible for your every need. Two programmable buttons provide easy access to favorite functions.
- Highest performance with the latest technology: The FLIR T1020 is equipped with the innovative Multi Spectral Dynamic Imaging (MSX) feature, which produces an image richer in detail than ever before. With its continuous autofocus, the FLIR T1020 is a fully automatic infrared camera.
- Support for UltraMax: When enabling UltraMax in the camera, the resolution of images can be substantially enhanced when importing the images into FLIR Tools.

Imaging and optical data	
IR resolution	1024 × 768 pixels
MSX resolution	1024 × 768 pixels
UltraMax	Yes
Thermal sensitivity/NETD	<20 mK @ +30°C (+86°F)
Field of view (FOV)	45° × 34°
Minimum IR focus distance	0.2 m (0.66 ft.)
Minimum IR-visual alignment distance	0.5 m (1.64 ft.)
Focal length	21.2 mm (0.83 in.)
Spatial resolution (IFOV)	0.80 mrad
Lens identification	Automatic
F-number	1.1
Image frequency	30 Hz
Focus	One shot or manual
Digital zoom	1–8× continuous
Digital image enhancement	Adaptive digital noise reduction



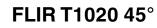
P/N: 72501-0103

Detector data	
	Econt plana array (EDA) upscalad
Detector type	Focal plane array (FPA), uncooled microbolometer
Spectral range	7.5–14 μm
Detector pitch	17 μm
Image presentation	
Display	Built-in touch screen, 4.3 in. wide screen LCD, 800×480 pixels
Display type	Capacitive touch screen
Auto orientation	Automatic landscape or portrait
Viewfinder	Built-in 800 × 480 pixels
Automatic image adjustment	Continuous, histogram based
Automatic image adjustment, type	Standard or histogram based on the image content
Manual image adjustment	Linear based, possible to adjust level/span/max./ min.
Image presentation modes	
Image modes	Thermal, thermal MSX, picture in picture, digital camera
Infrared image	Full color infrared image
Visual image	Full color visual image
Multi Spectral Dynamic Imaging (MSX)	Thermal image with enhanced detail presentation
Picture in Picture	Resizable and movable infrared area on the visual image
Gallery	 Review thumbnail/full image on the camera Edit measurements/palettes/image modes on the camera
Measurement	
Object temperature range	 -40 to +150°C (-40 to +302°F) 0 to +650°C (+32 to +1202°F) +300 to +2000°C (+572 to +3632°F)
Accuracy	 ±1°C (±1.8°F) or ±1% @ 25°C (77°F) for temperatures between 5 and 150°C (41 and 302°F), in range -40 to 150°C (-40 to 302°F) ±2°C (±3.6°F) or ±2% of reading @ 25°C (77° F) for temperatures between -40 and 2000°C (-40 and 3632°F)
	For HSI use, above 30 Hz frame rate, the typical accuracy will be ±2.5°C (±4.5°F), or 2.5% of reading @ 25°C (77°F).
Measurement analysis	
Spotmeter	10
Area	5 + 5 areas (boxes and circles) with max./min./ average



P/N: 72501-0103

Measurement analysis	
Profile	1 line profile with max./min. temperature
Automatic hot/cold detection	Auto hot or cold spotmeter markers within the area and profile
Measurement presets	No measurements, Center spot, Hot spot, Cold spot, User preset 1, User preset 2
User presets	The user can select and combine measurements from any number of spots/boxes/circles/profiles/ delta
Difference temperature	Delta temperature between the measurement functions and the reference temperature
Reference temperature	Manually set using the difference temperature
Atmospheric transmission correction	Automatic, based on the inputs for distance, atmospheric temperature, and relative humidity
Optics transmission correction	Automatic, based on signals from internal sensors
Emissivity correction	Variable from 0.01 to 1.0 or selected from the materials list
Reflected apparent temperature correction	Automatic, based on the input of the reflected temperature
External optics/windows correction	Automatic, based on the inputs of the window transmission and temperature
Measurement corrections	Emissivity, reflected temperature, relative humidity, atmospheric temperature, object distance, external infrared window compensation
Colors (palettes)	Iron, Rainbow, Rainbow HC, White hot, Black hot Arctic, Lava
Alarm	
Color Alarm (isotherm)	Above/below/interval
Measurement function alarm	Audible/visual alarms (above/below) on any selected measurement function
Set-up	
Set-up commands	Define user presets, Save options, Programmable button, Reset options, Set up camera, Wi-Fi, GPS & compass, Bluetooth, Language, Time & units, Camera information
Languages	Arabic, Czech, Danish, Dutch, English, Finnish, French, German, Greek, Hungarian, Italian, Japanese, Korean, Norwegian, Polish, Portuguese, Russian, simplified Chinese, Swedish, traditional Chinese, Turkish
Service functions	
Camera software update	Use PC software FLIR Tools
Storage of images	
Image storage	Standard JPEG, including digital image and measurement data, on a memory card
Storage media	Removable media SD or SDHC card. Class 10 or better recommended





P/N: 72501-0103

Storage of images		
Image storage mode	 Simultaneous storage of thermal and digital images in the same JPEG file Option to store a digital photo as a separate JPEG file 	
Time lapse	15 seconds to 24 hours	
File formats	 Standard JPEG, measurement data included CSQ, measurement data included 	
File formats, visual	Standard JPEG, automatically associated with the corresponding thermal image	
Image annotations		
Voice	60 seconds (via Bluetooth) stored with the image	
Text	Add table, select between predefined templates	
Image description	Add short note (stored in the JPEG exif tag)	
Sketch	 Draw on the thermal/digital image or add predefined stamps Separate PC software with extensive report generation 	
Geographic Information System		
GPS	Location data automatically added to every image from the built-in GPS	
Compass	Camera direction automatically added to every image	
Video recording in camera		
Radiometric IR-video recording	Real-time radiometric recording (RTRR) to the memory card	
Non-radiometric IR-video recording	H.264 to the memory card	
Visual video recording	H.264 to the memory card	
Video streaming		
Radiometric IR-video streaming	Real-time radiometric streaming (RTRS) via USB	
Non-radiometric IR-video streaming	H.264 video using Wi-FiH.264 video using USB	
Visual video streaming	H.264 video using Wi-FiH.264 video using USB	
Digital camera		
Digital camera	Field of view adapts to the infrared lens	
Video lamp	Built-in LED light	
Laser pointer		
Laser	Activated by a dedicated button	
Laser alignment	Position is automatically displayed on the infrared image	





P/N: 72501-0103

Laser pointer		
Laser classification	Class 2	
Laser type	Semiconductor AlGaInP diode laser, 1 mW, 635 nm (red)	
Data communication interfaces		
Interfaces	USB Micro-B, Bluetooth, Wi-Fi, HDMI	
Bluetooth	Communication with a headset	
Wi-Fi	Infrastructure (network) or AP	
SD Card	One card slot for removable SD memory cards	
Audio	Microphone headset via Bluetooth for the voice annotation of images	
USB		
USB	USB Micro-B: data transfer to and from a PC, uncompressed colorized video	
USB, standard	USB 2.0 High SpeedUSB Micro-B connector	
Video		
Video out	 HDMI 640 × 480 HDMI 1280 × 720 DVI 640 × 480 DVI 800 × 600 	
Video, connector type	HDMI type C	
Radio		
Wi-Fi	 Standard: 802.11 b/g/n Frequency range: 2412–2462 MHz Max. output power: 15 dBm 	
Bluetooth	Frequency range: 2402–2480 MHz, supports 2.1, 4.0, and 4.0 BLE	
Antenna	Internal	
Power system		
Battery type	Rechargeable Li ion battery	
Battery operating time	>2.5 hours at 25°C (+68°F) and typical use	
Charging system	In camera (AC adapter or 12 V from a vehicle) or two-bay charger	
Charging time	2.5 hours to 90% capacity, charging status indicated by LEDs	
Charging temperature	0–45°C (32–113°F)	
External power operation	AC adapter 90–260 V AC, 50/60 Hz or 12 V from a vehicle (cable with a standard plug, optional)	
Power management	Automatic power-off functionality, user configurable between 5 minutes, 20 minutes, and no automatic shutdown	





P/N: 72501-0103

Environmental data	
Operating temperature range	-15°C to +50°C (+5°F to +122°F)
Storage temperature range	-40 to +70°C (-40 to +158°F)
Humidity (operating and storage)	IEC 60068-2-30 / 24 hours, 95% relative humidity, 25–40°C (77–104°F) / 2 cycles
EMC	 ETSI EN 301 489-1 (radio) ETSI EN 301 489-17 EN 61000-6-2 (Immunity) EN 61000-6-3 (Emission) FCC 47 CFR Part 15 Class B (Emission) ICES-003
Radio spectrum	 ETSI EN 300 328 FCC Part 15.247 RSS-247 issue 1
Encapsulation	IP 54 (IEC 60529)
Shock	25 g (IEC 60068-2-29)
Vibration	2 g (IEC 60068-2-6)
Safety	EN/UL/CSA/PSE 60950-1
Ergonomics	The viewfinder plus the 120° rotating optical block allow you to point the camera in multiple directions while maintaining a comfortable position
Physical data	
Weight	2.0 kg (4.3 lb.)
Camera size, excl. lens (L \times W \times H)	167.2 mm × 204.5 mm × 188.3 mm (6.6 in. × 8.0 in. × 7.4 in.)
Tripod mounting	UNC 1⁄4"-20
Housing material	Magnesium
Warranty information	
Warranty	 2 years parts and labor coverage on the camera 5 years coverage on the battery 10 years coverage on the detector – the most vital part of the whole camera
Shipping information	
List of contents	 Infrared camera with lens Battery (2 ea.) Battery charger Bluetooth headset Calibration certificate FLIR Tools+ license card Hard transport case HDMI-HDMI cable Lens cap Memory card Neck strap Power supply, including multi-plugs Printed documentation USB cable, Std A to Micro-B
EAN-13	7332558010297



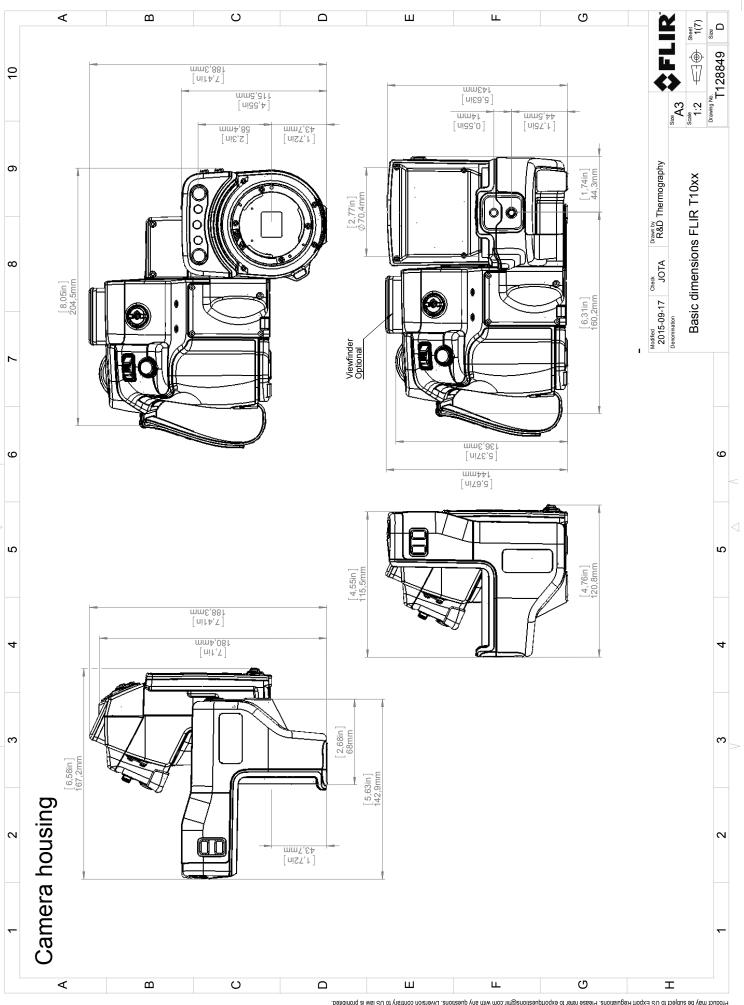
P/N: 72501-0103

© 2016, FLIR Systems, Inc. #72501-0103; r. /36730; en-US

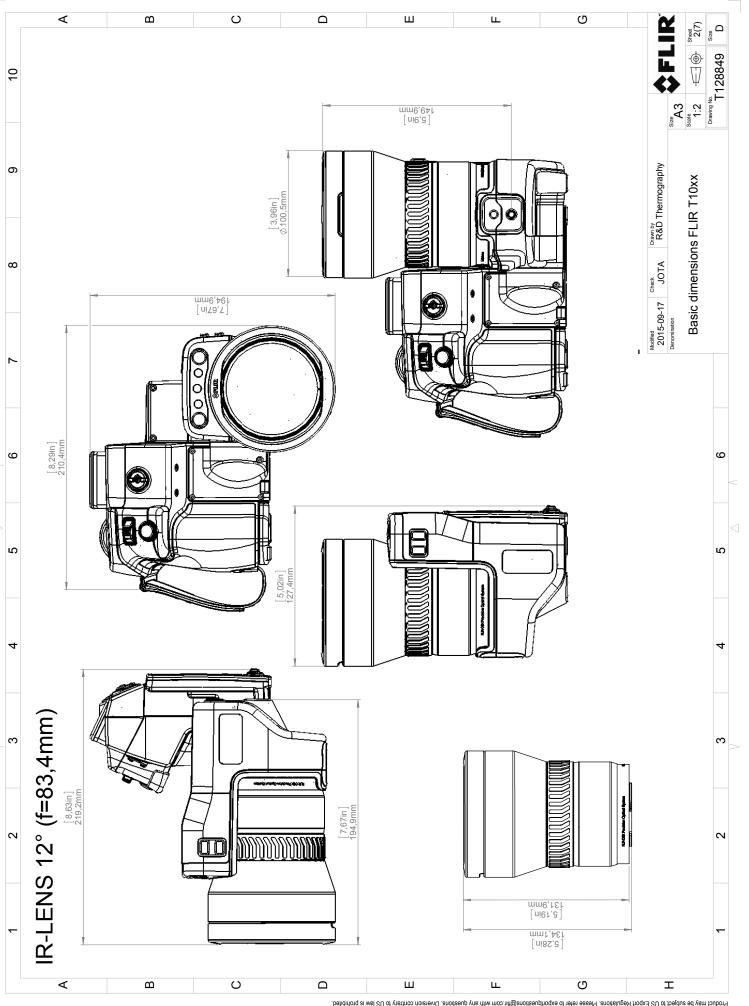
Shipping information	
UPC-12	845188010935
Country of origin	Sweden

Supplies & accessories:

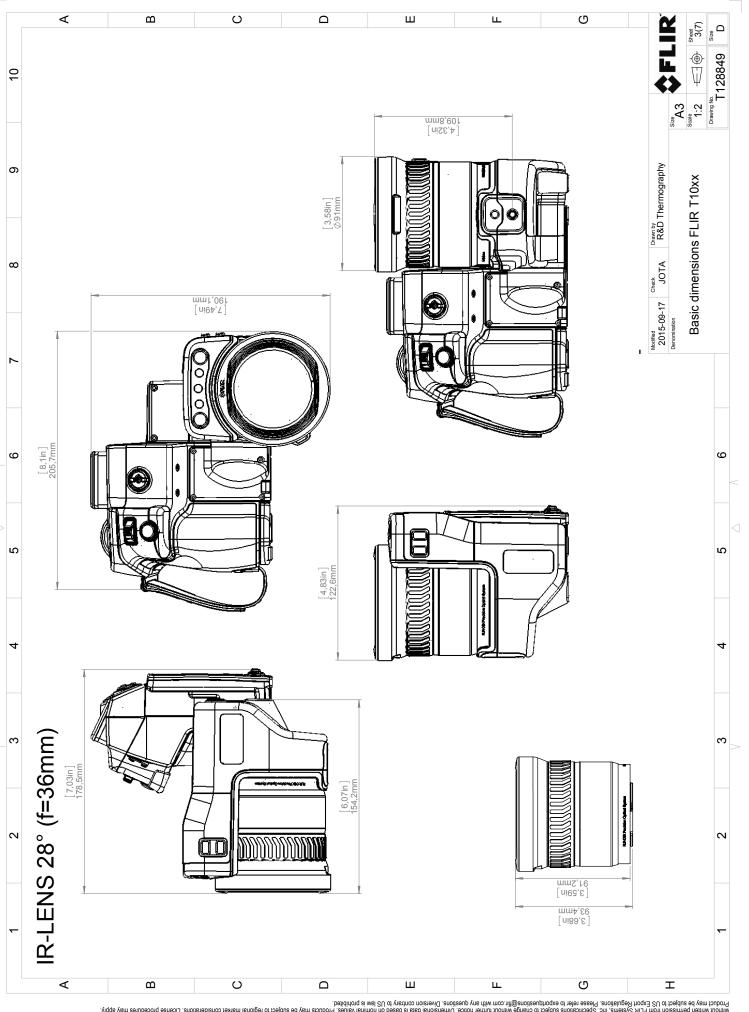
- T199064; IR lens f=36mm (28°) with case
- T199066; IR lens f=21.2mm (45°) with case
- T199077; IR lens f=83.4mm (12°) with case
- T910814; Power supply, incl. multi plugs
- T198126; Battery charger, incl. power supply with multi plugs T6xx
- T198506; Li-Ion Battery pack 3.7V 29Wh
- T199406ACC; Battery Li-ion 3.7 V, 7.8 Ah, 29 Wh
- T911230ACC; Memory card SDHC 4 GB
- T198509; Cigarette lighter adapter kit, 12 VDC, 1.2 m/3.9 ft.
- T910930ACC; HDMI type C to DVI cable 1.5 m
- T910891ACC; HDMI type C to HDMI type A cable 1.5 m
- T198497; Large eyecup
- T197771ACC; Bluetooth Headset
- T911093; Tool belt
- T198533; USB cable Std A <-> Micro B
- T198586; FLIR Reporter Professional (license only)
- T198584; FLIR Tools
- T198583; FLIR Tools+ (download card incl. license key)
- DSW-10000; FLIR IR Camera Player
- APP-10002; FLIR Tools Mobile (Android Application)
- APP-10003; FLIR Tools Mobile (iPad/iPhone Application)
- APP-10004; FLIR Tools (MacOS Application)
- T199233; FLIR Atlas SDK for .NET
- T199234; FLIR Atlas SDK for MATLAB



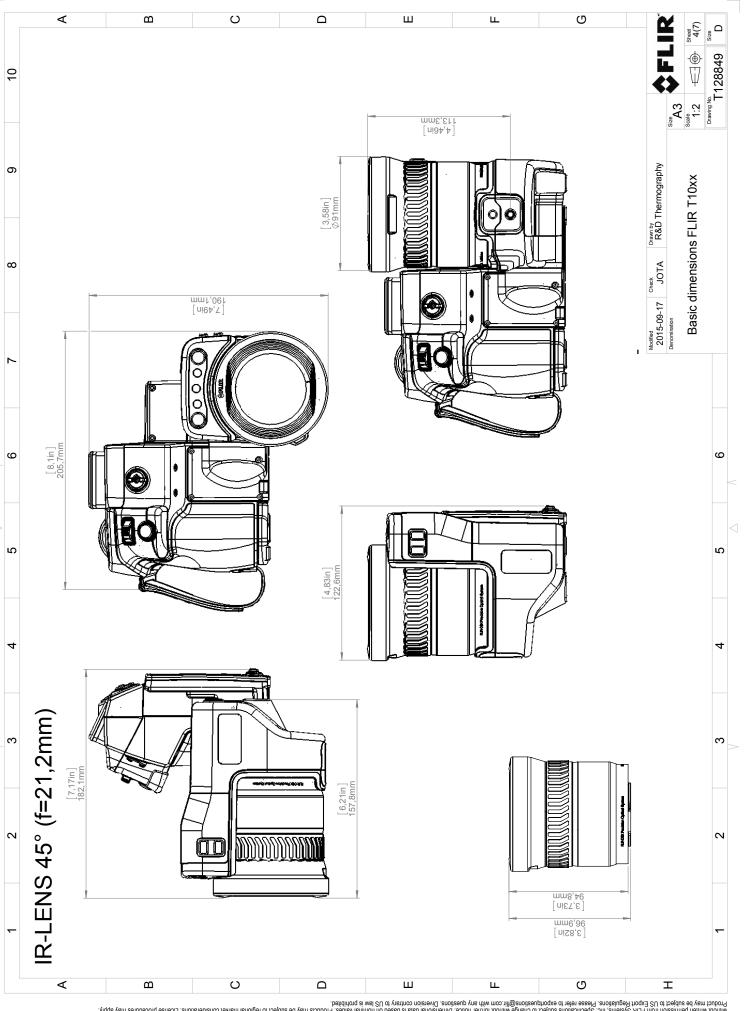
[©] SO12, FLIR Systems, Inc. All rights reserved worldwide, No part of this drawing may be reproduced, stored in a retrieval system, or transmitted in any form, or by any means, electronic, mechanical, photocopying, recording, or obterwise, without written permission from FLIR Systems, Inc. Specifications unsiderations. License procedures may apply.



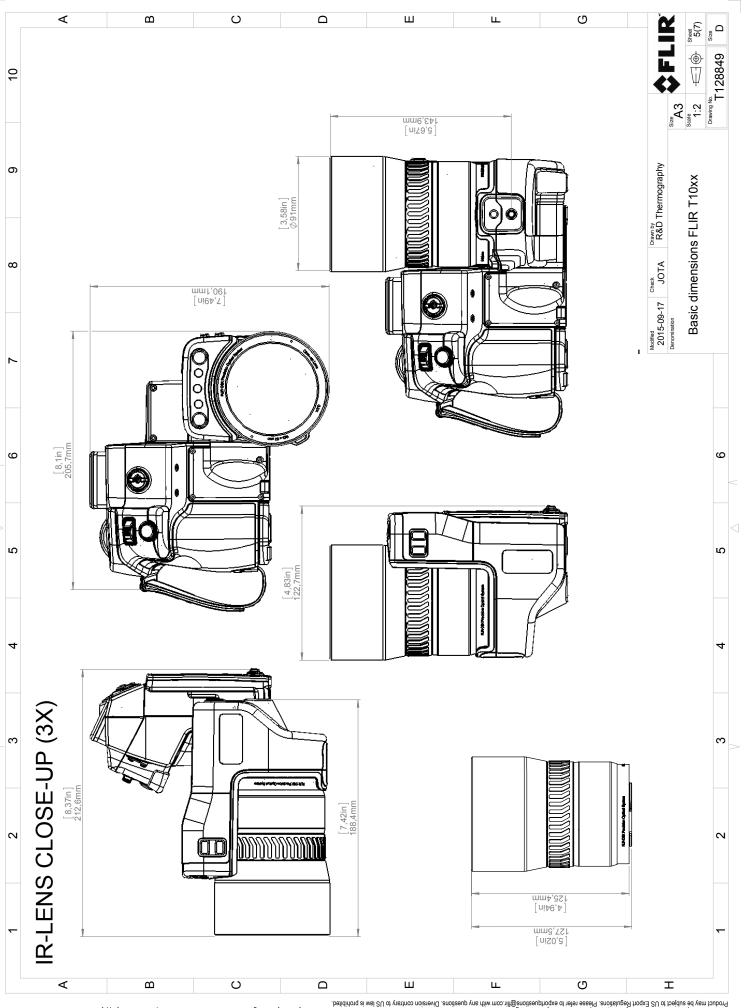
© 2012, FLIR Systems, Inc. All rights reserved workdwide. No part of this drawing may be reproduced, stored in a retrieval system, or transmitted in any form, or by any means, electronic, mechanical, photocopying, recording, or otherwise, written permission from FLIR Systems, Inc. Specifications understinated in any form, or by any means, electronic, mechanical, photocopying, recording, or otherwise, more transmitted in any form, or by any means, electronic, mechanical, photocopying, recording, or otherwise, more transmitted in any form, or by any means, electronic, mechanical, photocopying, recording, or otherwise, written permission from FLIR Systems, Inc. Specifications understinate (or providenting recording and electronic, mechanical, photocopying, recording, or otherwise, photocopying, recording, photocopying, recording, providentiations, license procedures and written providentiations understinate (or providentiations).



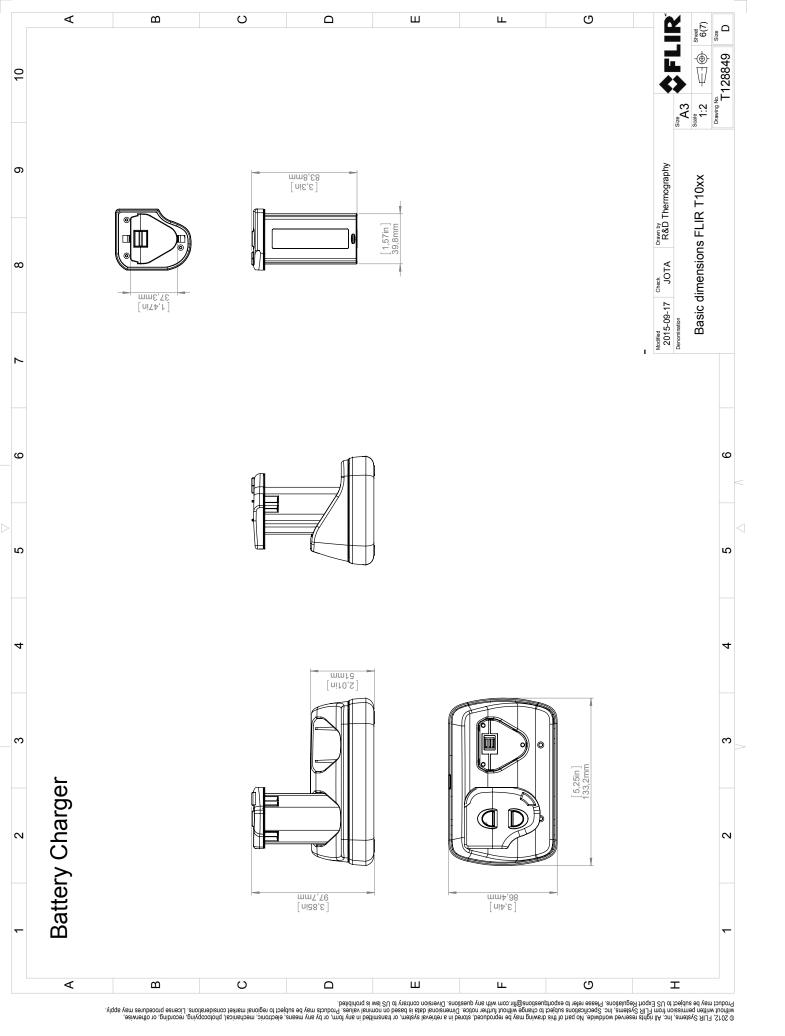
© 2012, FLIR Systems, Inc. Bil rights reserved worldwide, No part of this drawing may be reproduced, stored in a retrieval system, or transmitted in any form, or by any means, electronic, mechanical, photocopying, recording, or otherwise, written permission from FLIR Systems, Inc. Specifications utilise to change without further notice. Dimensional data is based on nominal values. Products may be subject to regional market considerations. License procedures may apply.



© 2012, FLIR Systems, Inc. Bil rights reserved worldwide, No part of this drawing may be reproduced, stored in a retrieval system, or transmitted in any form, or by any means, electronic, mechanical, photocopying, recording, or otherwise, written permission from FLIR Systems, Inc. Specifications utilise to change without further notice. Dimensional data is based on nominal values. Products may be subject to regional market considerations. License procedures may apply.



© 2012, FLIR Systems, Inc. All rights reserved worldwide. No part of this drawing may be reproduced, stored in a retrieval system, or transmitted in any form, or by any means, electronic, mechanical, photocopying, recording, or otherwise, written permisering the systems, Inc. Specifications understinated in any form, or by any means, electronic, mechanical, photocopying, recording, or otherwise, protect may be subject to regional market correletions. License procedures may apply.



 \bigtriangleup



September 17, 2015 AQ320143

CE Declaration of Conformity

This is to certify that the System listed below have been designed and manufactured to meet the requirements, as applicable, of the following EU-Directives and corresponding harmonising standards. The systems consequently meet the requirements for the CE-mark.

Directives:

Directive 2004/108/EC; Directive 2006/95/EC; Directive 1999/5/EC	Electromagnetic Compatibility "Low voltage Directive" "R&TTE on radio equipment and telecommunications terminal equipment"	
Directive 2002/96/EC	Waste electrical and electronic equipment; WEEE (As applicable)	
Standards:		
Emission:	EN 61000-6-3; EN 301489-1 EN 301489-17	Electro magnetic Compatibility Generic standards - Emission
Immunity:	EN 61000-6-2; EN 301489-1 EN 301489-17	Electro magnetic Compatibility; Generic standards – Immunity
Safety:	EN 60950-1;	Information technology equipment Safety
Laser:	EN 60825-1;	Safety of laser products
Radio	ETSI EN 300 328	

System:

FLIR T1XXX series

FLIR Systems AB Quality Assurance n Björn Svensson Director